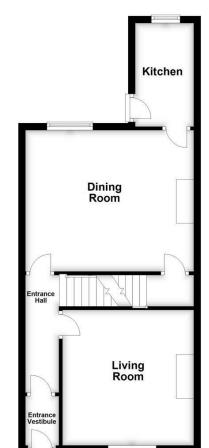
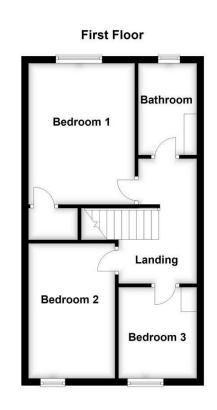
Ground Floor





IMPORTANT NOTE TO PURCHASERS

Basement

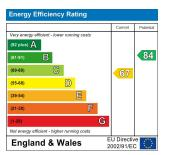
Cellar

We endeavour to make our sales particulars accurate and reliable, however, they do not constitute or form part of an offer or any contract and none is to be relied upon as statements of representation or fact. Any prospective purchasers should take their own measurements to enable them to obtain exact details for the purpose of fitted carpets. Please note that none of the appliances mentioned in our brochures i.e. gas boilers, heaters, cookers, refrigerators etc. have been checked or tested and cannot be guaranteed to be in working order. If you require clarification or further information on any points, please contact us, especially if you are travelling some distance to view. Fixtures and fittings other than those mentioned are to be agreed with the seller.

Did you know that we have our own specialist mortgage consultants who can provide you with free independent advice and information regarding your house purchase and everything it entails, from budget planning to finding the best mortgage available to you*

Wakefield office 01924 291294, Pontefract & Castleford office 01977 798844 Ossett & Horbury offices 01924 266555 and Normanton office 01924 899870. Please ring us to arrange a mortgage advice appointment.

*your home may be repossessed if you do not keep up repayments on your mortgage



FREE MARKET APPRAISAL

If you are thinking of making a move then take advantage of our FREE market appraisals, with the knowledge that we have been selling houses for the people of the WF postcodes for over 50 years.

PROPERTY ALERTS

Make sure you keep up to date with all new properties in your price range in the particular area you have in mind by registering your details with us.

CONVEYANCING

Richard Kendall Estate Agent is proud to have their own panel of solicitors offering a comprehensive service to our clients requiring Conveyancing services. This service enables Richard Kendall Estate Agent to work hand in hand with our solicitors and our mortgage brokers to ensure the legal process of buying or selling your homes is as seamless as possible.



WAKEFIELD 01924 291 294

OSSETT 01924 266 555

HORBURY 01924 260 022

NORMANTON 01924 899 870 PONTEFRACT & CASTLEFORD

01977 798 844



16 Newton Avenue, Wakefield, WF1 2PX

For Sale Freehold £150,000

Situated in Newton Hill is this three bedroom end terrace property in need of a degree of modernisation however offering plenty of potential benefitting from new entrance door and various recently replaced windows, this home boasts well proportioned accommodation and an attractive rear garden.

The property briefly comprises of the entrance vestibule, entrance hall, living room, dining room with access down to the cellar and kitchen. The first floor landing leads to three bedrooms and the house bathroom/w.c. Outside to the front is a small buffer garden with iron gates leading to a concrete pathway leading to the front door. To the rear is a lawned garden with planted bed borders, mature trees, space for a shed and concrete patio area, perfect for outdoor dining and entertaining.

The property is ideally located for all local shops and amenities and is extremely convenient for daily travel to Wakefield and Leeds via the motorway network, at the M1 and the M62.

Only a full internal inspection will reveal the potential on offer at this home and an early viewing comes highly recommended.

















ACCOMMODATION

ENTRANCE VESTIBULE

Composite front door, coving to the ceiling and further door leading to the entrance hall.

ENTRANCE HALL

Coving to the ceiling, wall mounted storage heater, doors to the living room and dining room. Stairs to the first floor landing.

LIVING ROOM

12'4" \times 12'4" (max) \times 11'1" (min) (3.76m \times 3.77m (max) \times 3.38m (min)) UPVC double glazed window to the front, coving to the ceiling and gas fireplace with concrete hearth.

DINING ROOM

13'3" x 15'11" [max] x 14'4" [min] [4.04m x 4.86m [max] x 4.37m [min]]

UPVC double glazed window to the rear, coving to the ceiling and gas fireplace with tiled hearth, surround and mantle. Fitted storage cupboard and door with access down to the cellar. Door to the kitchen.



CELLAR

9'9" \times 12'4" (max) \times 4'8" (min) (2.99m \times 3.77m (max) \times 1.44m (min)) Timber framed single pane window to the front, timber door to a further store and light within.

KITCHEN

9'8" x 5'6" (2.96m x 1.69m)

UPVC double glazed window and timber framed stable door with stained glass pane leading to the rear garden. Range of base units with laminate work surface over and tiled splash back, stainless steel sink and drainer, space and plumbing for a gas cooker, space for a washing machine and the combi boiler is housed in here.



FIRST FLOOR LANDING

Doors to three bedrooms and the house bathroom.

BEDROOM ONE

13'4" \times 10'3" (max) \times 9'0" (min) (4.07m \times 3.13m (max) \times 2.75m (min)) UPVC double glazed window to the rear and door to an overstairs storage cupboard with loft access.



BEDROOM TWO 12'4" x 8'1" [3.76m x 2.48m]

UPVC double glazed window to the front and wall mounted storage heater.



BEDROOM THREE

8'9" x 7'4" (max) x 6'2" (min) (2.67m x 2.24m (max) x 1.89m (min)) UPVC double glazed window to the front.



BATHROOM/W.C.

 $8'6" \times 5'2" \text{ [max]} \times 4'0" \text{ [min]} (2.61m \times 1.59m \text{ [max]} \times 1.22m \text{ [min]})$ UPVC double glazed frosted window to the rear, fitted storage cupboards, low flush w.c., pedestal wash basin, panelled bath and partially tiled.



OUTSIDE

To the front of the property is a small pebbled and planted buffer garden. An iron gate provides access onto a concrete pathway to the front door. To the rear there is access through the neighbours garden leading to a lawned garden with planted bed border, mature trees with space for a shed and concrete patio area, perfect for outdoor dining and entertaining. Beyond the garden is allotments.

COUNCIL TAX BAND

The council tax band for this property is B.

FLOOR PLANS

These floor plans are intended as a rough guide only and are not to be intended as an exact representation and should not be scaled. We cannot confirm the accuracy of the measurements or details of these floor plans.

VIEWINGS

To view please contact our Wakefield office and they will be pleased to arrange a suitable appointment.

EPC RATING

To view the full Energy Performance Certificate please call into one of our local offices.