

38 EARLHAM GROVEWeston-Super-Mare, BS23 3JJ

Price £110,000



PROPERTY DESCRIPTION

* PERFECT BUY TO LET INVESTMENT * Calling all cash buyers - Mayfair Town & Country are pleased to welcome to the market this two double bedroom flat with a garden! Comprising in brief, private entrance, hallway, living room, kitchen, two double bedrooms and bathroom. Externally benefitting a good size rear garden with ample storage. The property also benefits gas central heating and double glazed windows throughout. Due to this property being of non standard construction we are advising the property is only suitable for cash buyers, making this property a perfect buy to let investment with an estimated £850 - £900pcm rental income.

Situation

2.80 miles – Junction 21, M5

0.75 miles – Tesco Supermarket

0.15 miles – Local Convenience Shop

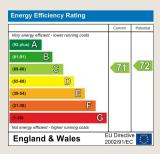
0.17 miles – Ashcombe Primary School

0.25 miles – Nuffield Heath Fitness & Wellbeing Gym

Distances are approximate & sourced from Google Maps

Local Authority

North Somerset Council Tax Band: A Tenure: Leasehold EPC Rating: C













PROPERTY DESCRIPTION

Private Entrance Hall

uPVC front door opening into the entrance hall with gas and electric meters, stairs rising to;

Hallway

Double glazed window to side, storage cupboard, loft access and doors to;

Living Room

15'10" \times 10'4" max measurements (4.83m \times 3.15m max measurements) Two double glazed windows to front, electric fireplace, above stair storage cupboard, radiator and television point.

Bathroom

 $7'0" \times 5'6" (2.13m \times 1.68m)$

Obscure double glazed window to side, white suite comprising low level WC, hand wash basin set into storage unit with taps over and tiled surround and panelled bath with taps and shower attachment over, tiled walls, radiator.

Kitchen

 $16'1" \times 10'6"$ max measurements (4.90m \times 3.20m max measurements) Two double glazed windows to rear, comprising eye and base level units with worktop space over and tiled surround, inset stainless steel sink with adjacent drainer and mixer tap over, inset electric fan assisted oven with four ring electric hob and extractor over, space and plumbing for fridge/freezer and washing machine, radiator and doors to;

Bedroom One

 $12'4" \times 10'4" (3.76m \times 3.15m)$

Double glazed window to front and radiator.

Bedroom Two

 $10'8" \times 9'4" (3.25m \times 2.84m)$

Double glazed window to rear and radiator.

Rear Garden

The garden is accessible via a walkway to the side of the property, enclosed by fencing to three sides, brick storage cupboard and wooden shed, the garden is mostly laid to lawn with the remainder laid to decking.

Leasehold Information

We have been advised there is an annual service charge of £340.80 and an annual ground rent of £10. There is the remainder of a 125 year lease which commenced in November 2000.

Material Information

We have been advised the following;

Gas- Mains

Electricity- Mains

Water and Sewerage- Bristol and Wessex Water

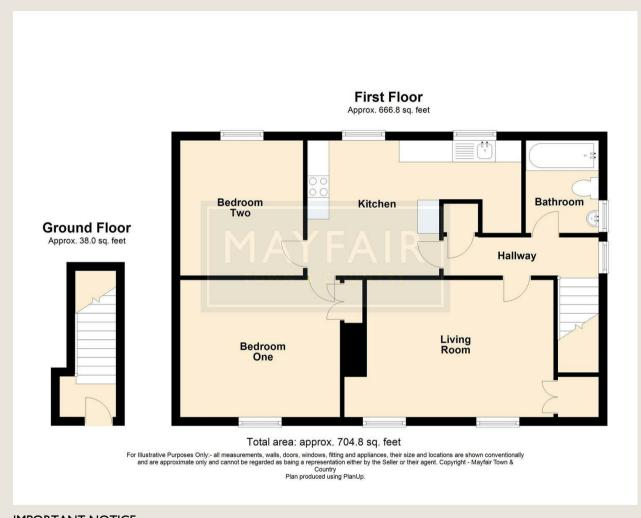
Construction- Non Standard Construction

Broadband- For an indication of specific speeds and supply or coverage in the area, we recommend visiting the Ofcom checker at

checker.ofcom.org.uk/en-gb/broadband-coverage.

Mobile Signal- No known restrictions, we recommend visiting the Ofcom checker at checker.ofcom.org.uk/en-gb/mobile-coverage.

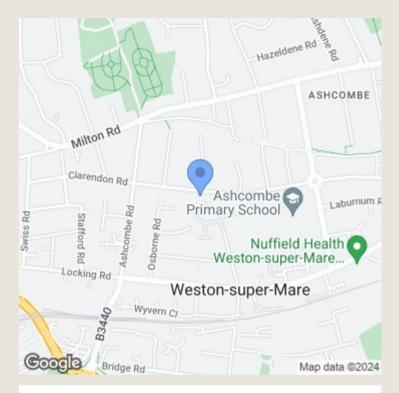
Flood-risk- Please refer to the North Somerset planning website if you wish to investigate the flood-risk map for the area at map.n-somerset.gov.uk/DandE.html.



IMPORTANT NOTICE

We would like to inform prospective purchasers that these sales particulars have been prepared as a general guide only. If there are any important matters likely to affect your decision to buy, please contact us before viewing the property.

- 1. Survey A detailed survey has not been carried out, nor the services, appliances and fittings tested.
- 2. Floorplans All measurements walls, doors, windows, fittings and appliances, their sizes and locations are shown conventionally and are approximate and cannot be regarded as being representative either by the seller or his agent. Room sizes should not be relied upon for furnishing purposes and are approximate.
- 3. Mayfair Town & Country may make the following referrals and in exchange receive an introduction fee: Simply Conveyancing up to £200 (plus VAT), HD Financial Ltd introduction fee of up to £240 (plus VAT)



TO ARRANGE A VIEWING OR FOR FURTHER INFORMATION ON THIS PROPERTY PLEASE CONTACT OUR SALES TEAM

01934 515153

worle@mayfairproperties.net







